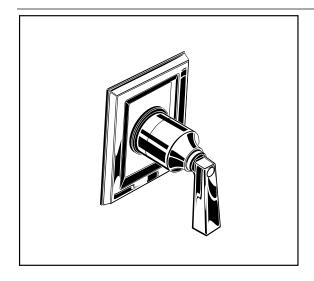


## **TOWN SQUARE ON/OFF & VOLUME CONTROL VALVES**





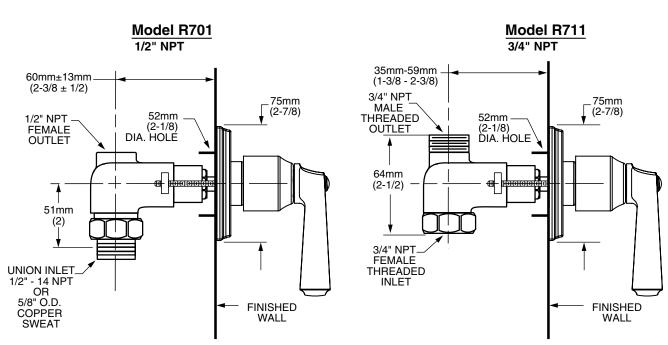
#### **MODEL NUMBER:**

#### TRIM KITS:

☐ T555.700 On/Off & Volume Control Valve Trim Valve Trim ONLY. LESS Valve.

#### **ROUGH VALVE BODIES:**

- □ R701 On/Off & Volume Control Valve Rough 1/2" inlet/outlet. Less handle.
- R711 On/Off & Volume Control Valve Rough 3/4" inlet/outlet. Less handle.



## **GENERAL DESCRIPTION:**

Cast brass valve body. Amarilis washerless ceramic disc valve cartridge. Choice of 1/2" or 3/4" NPT inlets and outlets. Trim is brass construction.

## PRODUCT FEATURES:

Brass Construction: Durable - Excellent in high use applications. Ideal for prolonged contact with water.

Ceramic Disc Valve Cartridge: Assures a lifetime of drip-free performance.

### SUGGESTED SPECIFICATION:

In-wall single valve shall feature a cast brass valve body. Model R701 shall feature combination 1/2" NPT threaded and direct sweat inlets. 1/2" NPT female outlet. Model R711 shall feature 3/4" female inlet. 3/4" male outlet. Shall also feature 1/4 turn washerless ceramic disc valve cartridges. Trim shall be constructed of brass. Fitting shall be American Standard Model # T555.700. (Trim) and R7\_1 (Rough Valve Body).

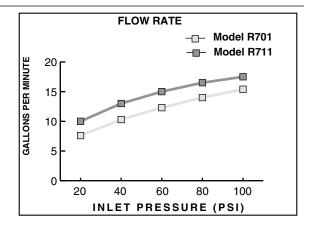


# TOWN SQUARE ON/OFF & VOLUME CONTROL VALVES

## **CODES AND STANDARDS**

These products meet or exceed the following codes and standards:

ASME A112.18.1 CSA B 125



			Fi	nish Optic	ns
KITS**	Product		Polished Chrome	PVD Blackened Bronze	PVD Satin Nickel
$\mathbf{z}$	Number	Description	002	068	295
TRI	T555.700	On/Off & Volume Control Valve Trim.			

OUGH VALVE BODIES	Product Number	Description
	R701	In-wall single valve. 1/2" inlet/outlet. Less handle.
RO	R711	In-wall single valve. 3/4" inlet/outlet. Less handle.

## \*\* ROUGHS AND TRIMS MUST BE ORDERED SEPARATELY.

Meets the American Disabilities Act Guidelines and **ANSI A117.1** Requirements for the physically challenged.